Kindergarten


Teacher's Guide & Student Workbook





Jesus Loves Me





"Consider the ravens, for

they neither sow nor

reap...how much more value

are you than the birds?"

(Luke 12:24)









This kindergarten Teacher's Guide is dedicated to those who serve God in the Children's ministry. May God Continue to grant you wisdom and strength to impact the future generations.

Teacher's Inspiration

Discipline is Proper For Every Child

Disciple proves our love for our children

The landscape of our society is littered with the lives of undisciplined children and young people who have grown in years but not in maturity or wisdom.

The word of God says if we don't discipline our children, we don't love them--we hate them. Parents must learn that discipline is not something they do **TO** their child but something they do **FOR** their child. They must get to the point where they love their child too much to allow him to practice destructive patterns of behavior.

"Chasten your son while there is hope, and do not set your heart on his destruction." (Proverbs 19:18 NKJV)

Summer Quarter

Jesus Loves Me

Welcome to the world of four-and five-year-olds. This year will be an exciting one as your young students are exposed to their first formal teachings from the Bible. Your students will come to you with a variety of backgrounds, both culturally and linguistically, along with how much experience they have had with church and the words of God.

Your students will learn in a variety of ways including visually, kinesthetically, and aurally. This means that it will be very important to use pictures and hands on experiences as you tell the story in order to meet the individual needs of all the students in the classroom. Visuals are good reminders as you review prior lessons and connect them to future ones. Hands on activities will help the students to internalize the lessons and make them more meaningful. It is also vital to ask students to share what they have learned. By letting your students retell the information they have heard, you will be able to see what they really understood, and what might need to be revisited in the future.

Take the time to be involved and get to know your individual students. Try to keep them excited, involved, and focused. As you plan the lesson, it is important to remember to let them have the opportunity to move around or change activities every five to ten minutes since their attention span is only about four to five minutes long. They can come up to the board and point to an answer, give you a thumbs up or thumbs down, whisper their answer to their neighbor, or stand up to answer a question. This can help keep them on task and involved throughout the hour.

This book is designed to be teacher friendly and each lesson follows the same structure. It is very important to read and review the lesson you will be teaching at least one week ahead of time in order for you to prepare the materials you will need. Vocabulary development will be a key step to each lesson at this young age and it would be very beneficial to prepare visuals to go with each new vocabulary word. They can be posted up for the students to review each week. Also, if there are many characters to the story, you might consider preparing visuals for each one so that it is easier for the students to follow along. The last thing you will need to consider is which activities will be best for your group of students. Each lesson contains several for you to choose from. Some of your students will be able to draw on their own, but most will need a lot of help. They will likely work well on activities they can trace, color, cut, or glue.

Remember that all students develop and learn in different ways and at different rates. So be patient, persevere, and have fun as you teach. In the end it will be a wonderful experience for everyone.

А

Contents

Introduction & Contents	Α
Your Teaching Procedures	В
Meet Your Life Application Families	С
Understanding Your Students	D
Memory Verses For This Quarter	Ε
Conveying Jesus Christ to Our Students	F

Unit 1: Jesus' Birth and Childhood

1.	The Birth of Jesus Christ	1
2.	The Shepherds Hear the Good News	11
3.	Simeon and Anna See Baby Jesus	19
4.	Joseph and Mary Escape to Egypt	27

Unit 2: Jesus Prepares For His Ministry

5.	Jesus at the Temple	35
6.	Jesus is Baptized	43
7.	Jesus Calls His Disciples	51
8.	Jesus Sees Nathanael	61

Unit 3: The Miracles and Teachings of Jesus

9.	Jesus Cares For Us	69
10.	Jesus Calms the Storm	77
11.	Jesus Heals a Crippled Man	85
12.	Jesus Talks to a Rich Young Man	95
13.	Review	101

An explanation of each unit theme is on the next page

derful news of God's love. This quarter's lessons focus on the birth of Jesus and His early ministry.




In <u>unit one</u>, they will learn about the miraculous birth of our Savior, Jesus Christ. From the stories, they will learn that Jesus had earthly parents and grew up as any boy would. However, they will also see that He is the Son of God. The Children can praise Him and share this good news with others.

In <u>unit two</u>, they will see how Jesus prepared for His early ministry. They will hear about how Jesus grew up and how He grew in favor with both men and God. They will also get to know some of the men Jesus chose to be His disciples. The children should be encouraged to imitate Jesus as they grow physically and spiritually.

<u>Unit three</u> allows the children to see the amazing power of Jesus as He performs miracles. They will also learn important teachings of God as Jesus preached to the multitude. In their own lives, the children should be reminded of Jesus' love and blessings. He is always caring and watching over them.

As you teach this unit, let the theme of each lesson shine through. Make the stories come alive so the children can fully understand and appreciate their teachings. They depend on us, the teacher, to interpret the stories for them. Invite them to learn about God, to share God's love with others, and to grow ever stronger in their faith. We hope you will enjoy growing with the Kindergarten class as you teach them more about the Word of God. Enjoy this new quarter and experience the good news with all the wonder and awe of four-and five-year-olds!



Purpose: To help the children praise God through hymnal worship.

Procedure: Always start a session in the name of our Lord Jesus. The teacher or assistants will then lead the children in simple hymns, or action rhymes.

Your Teaching Procedures

Purpose: To let the children hear a Bible story and respond to its

In-Class Worship

(15-20 minutes)

Procedure: Say a short prayer in the name of our Lord Jesus. The Bible story may be told to the class as a whole by one teacher, or the class may be broken up into smaller groups with a teacher for each group. There are 3 steps in the In-Class Worship Procedure. They are:

1) Bible Story

teachings.

- 2) Check for Understanding
- 3) Life Application Story

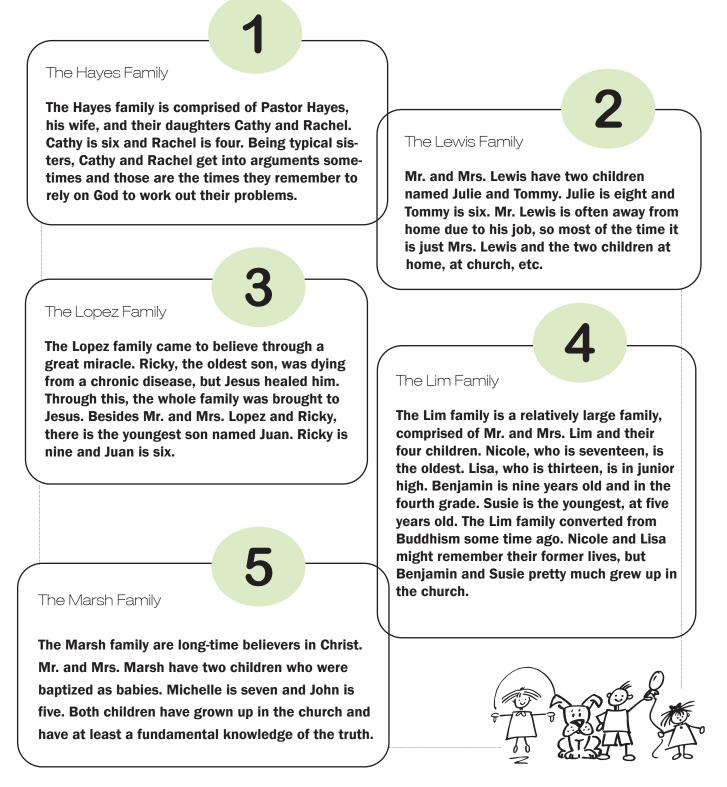
Do not forget to explain the <u>key</u> <u>vocabulary words</u> which are listed in each lesson. フ Bible Learning Activity (10-15 minutes)

Purpose: Helping your students become familiar with the Word of God is part of a teacher's mission, but an equally important part of the job is helping the students put the Word of God to work in their own lives. The activities have been planned to encourage your students to act upon what they have learned.

Procedure: Let the students work on the Student Activities. (If the activities require group involvement or cutting and pasting, be sure to have assistant teachers.) We have come up with a variety of activities as well as optional ones. Please see what suits your students' needs. End the activity with a concluding prayer.

Meet your Life Application Families

Praise and thank God that each lesson contains a Life Application Story to enhance the objective of the Bible story. We sincerely wish that you go through these family backgrounds before sharing them with the class. Enjoy sharing these stories with your loving kindergartners!





Understanding Your Students

Kindergarten Stage (4-5 year olds)

Characteristics	Pedagogic Application
 Body Fast development, non-stop activity Big muscles begin to develop (need to stretch hands and feet) Small muscles are developing Vocal cords are developed 	Provide activities that involve physical movements Vary activities so the students do not need to sit for too long at one time Include more coloring and crafts involving cutting and pasting Begin to teach songs that are a little longer and add some hymnal relat- ed activities
Mind	
 Attention span is very limited Limited vocabulary Active imagination, cannot discern between fiction or real-life stories Limited understanding toward time & space Cannot understand abstract explanations Like to listen to stories Can repeat biblical terms but unable to understand the meanint Like to ask questions, strong sense of curiosity 	Check for understanding by asking, "What does mean?"
	Give simple answers to questions asked
 Mood 13. Mood swings tends to occur: students might get angry sudden however, they often forget after a few minutes 14. The adult's mood will set the tone; rules must be posted and explained 15. Children are afraid of scary stories 	Let the students try to resolve their own problems ly; If there are situations of anger, teach methods of resolving problems Do not emphasize the horror sections of a story, & do not teach children by trying to scare them Teachers need to be gentle but firm
Social Skills	
 Begin to search for likable friends Often quarrel and fight during play time Strong sense of self, often use "I" or "me" in speech 	Encourage the children to play with everyone, not just a few friends Teachers need to be calm & fair when dealing with student problems Remind students to share, and to show love toward others; teachers must be fair
Spirituality	
 Understand Jesus' love through the love from adults Faith towards God is expressed through faith in adults Can learn to know God through worship Have a certain level of understanding towards good & evil 	Teachers need to show love when dealing with students Arrange a suitable level of worship; teach appropriate behavior during worship hours in the chapel Teachers need to teach the truth on repentance and how to ask God for forgiveness of sins



June, July, August

(NKJV)

- 1. "God sent forth His son." (Gal 4:4)
- 2. "I bring you good tidings of great joy." (Lk 2:10a)
- 3. "For mine eyes have seen Your salvation." (Lk 2:30)
- 4. "God is our protection and strength." (Ps 46:1)
- 5. "Jesus increased in wisdom and stature." (Lk 2:52)
- 6. "This is My beloved Son." (Mt 3:17)
- 7. "From now on you will Catch men." (LK 5:10)
- 8. "Fear God and keep His commandments." (Ecc 12:13)
- 9. "For He Cares for you." (1 Pet 5:7)
- 10. "Believe also in Me." (Jn 14:1)
- 11. "See, you have been made well." (Jn 5:14)
- 12. "You shall love the Lord your God." (Deut 6:5)

Conveying Jesus Christ to Our Students



The following is a list of Bible truths kindergarteners are able to understand:

- Praying is like talking to God. We can pray to Jesus anytime and anywhere.
- Coming to church every Sabbath is to worship God. God loves us when we worship Him.
- We can learn more about God when we come to church.
- The Bible is a very special book. It is full of God's word. We love to hear God's word and obey what God tells us.

- Jesus loves us when we share, obey and give what we have to Him and to others.
- Jesus is God and He is the creator of all things–our planet and all the people.
- Because of our wrong-doings (sin), Jesus died for us on the cross. But He promises us that He will come back again. He will take us back to heaven to be with Him.

